

















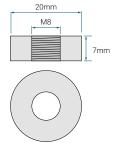


PS-40PzV200 2V 200.0 AH @ 10-hr. 2V 252.8 AH @ 100-hr.

Rechargeable Sealed Lead Acid Battery PSOPzV - Tubular Gel Series

TERMINALS: (mm)

T11: Threaded insert with 8mm stud fastener



Torque: 11.0~14.7 Nxm

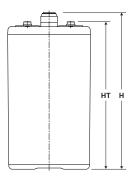
FEATURES

- · Tubular plate and gel electrolyte for increased performance, service life and reliability
- · Superior cyclic performance
- Enhanced overcharge endurance
- 20 year design life in float applications
- · Excellent recovery from over discharge situations
- Rugged impact resistant ABS case and cover (UL94-HB) Also available to UL94-V0

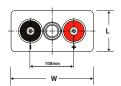
APPROVALS

- · Approved for transport by air. D.O.T., I.A.T.A., F.A.A. and C.A.B. certified
- U.L. recognized
- ISO9001:2015 Quality management systems

DIMENSIONS: inch (mm)









Tolerances are +/- 0.11 in. (+/- 3mm) for all dimensions. All data subject to change without notice.

PERFORMANCE SPECIFICATIONS

Nominal Voltage 2 volts (1 cell) Nominal Capacity 100-hr. (1.80 volts) 20-hr. (1.80 volts) 213.8 AH 10-hr. (1.80 volts) 200.0 AH 5-hr. (1.75 volts) 175.5 AH 3-hr. (1.75 volts) 155.7 AH 1-hr. (1.60 volts) 114.0 AH Approximate Weight 39.7 lbs. (18.0 kg) Internal Resistance (approx.) 1.2 milliohms Shelf Life (% of nominal capacity at 68°F (20°C) 1 Month 3 Month 97% 3 Month 91% 6 Month 83% Operating Temperature Range 5°F (-15°C) to 122°F (50°C) Charge 5°F (-20°C) to 140°F (60°C)	ı	I LIT ORMANDE OF CONTOATIONS				
100-hr. (1.80 volts) 252.8 AH 20-hr. (1.80 volts) 213.8 AH 10-hr. (1.80 volts) 200.0 AH 5-hr. (1.75 volts) 175.5 AH 3-hr. (1.75 volts) 155.7 AH 1-hr. (1.60 volts) 114.0 AH Approximate Weight 39.7 lbs. (18.0 kg) Internal Resistance (approx.) 1.2 milliohms Shelf Life (% of nominal capacity at 68°F (20°C) 1 Month 97% 3 Month 91% 6 Month 83% Operating Temperature Range Charge 5°F (-15°C) to 122°F (50°C)		Nominal Voltage		2 volts (1 cell)		
Internal Resistance (approx.) Shelf Life (% of nominal capacity at 68°F (20°C) 1 Month 97% 3 Month 91% 6 Month 83% Operating Temperature Range Charge 5°F (-15°C) to 122°F (50°C)		100-hr. 20-hr. 10-hr. 5-hr. 3-hr.	(1.80 volts) (1.80 volts) (1.80 volts) (1.75 volts) (1.75 volts)	213.8 AH 200.0 AH 175.5 AH 155.7 AH		
Shelf Life (% of nominal capacity at 68°F (20°C) 1 Month 97% 3 Month 91% 6 Month 83% Operating Temperature Range Charge 5°F (-15°C) to 122°F (50°C)		Approxima	ate Weight	39.7 lbs. (18.0 kg)		
1 Month 97% 3 Month 91% 6 Month 83% Operating Temperature Range Charge 5°F (-15°C) to 122°F (50°C)		Internal R	esistance (approx.)	1.2 milliohms		
Charge 5°F (-15°C) to 122°F (50°C)		1 Month 3 Month	(% of nominal capacity at 68°F (20°C)	91%		
		Charge				

CORPORATE HEADQUARTERS (USA AND INTERNATIONAL EXCLUDING EMEA)

Power-Sonic Corporation

7550 Panasonic Way, San Diego, California 92154

T: +1 (619) 661 2020 F: +1 (619) 661 3650

E: customer-service@power-sonic.com

POWER-SONIC EUROPE LIMITED

(EMEA - EUROPE, MIDDLE EAST AND AFRICA)

Case

3 Buckingham Square, Hurricane Way, Wickford,

Essex SS11 8YQ T: +44 (0)1268 560686 F: +44 (0)1268 560902

E: salesEMEA@power-sonic.com

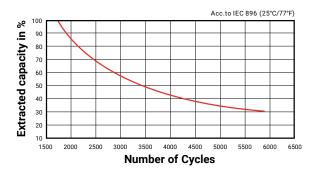
ABS Plastic



PS-40PzV200 2V 200.0 AH @ 10-hr. 2V252.8 AH @ 100-hr.

Rechargeable Sealed Lead Acid Battery **PSOPzV - Tubular Gel Series**

CYCLE LIFE IN RELATION TO DEPTH OF DISCHARGE



CHARGING

Cycle Applications: Apply constant voltage charge at 2.35v/c - 2.45v/c (14.1 – 14.7v for 12v Monobloc) at 20°C. Initial charging current should be set at less than 0.25C Amps. Switch to float charge to avoid overcharging.

"Float" or "Stand-By" Service: Apply constant voltage charge of 2.25v/c - 2.30v/c (13.5 to 13.8 volts for 12v Monobloc at 20°C. When held at this voltage, the battery will seek its own current level and maintain itself in a fully charged condition.

Temperature Compensation: Charging Voltage for both Cyclic and Standby applications should be regulated in relation to ambient temperature. As temperature rises charging voltage should be reduced to prevent overcharge and increased as temperature falls to avoid undercharge.

For further charging information including temperature compensation factors, see Power Sonic Technical Manual/ Power Sonic Charger specifications.

APPLICATIONS

- Solar
- UPS
- Wind
- Utilities
- Telecommunications

CORPORATE HEADQUARTERS

7550 Panasonic Way, San Diego,

(USA AND INTERNATIONAL EXCLUDING EMEA)

Signalling (airport, railway, seaport)

POWER-SONIC EUROPE LIMITED

(EMEA - EUROPE, MIDDLE EAST AND AFRICA)

California 92154 T: +1 (619) 661 2020 F: +1 (619) 661 3650

Power-Sonic Corporation

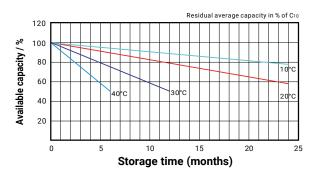
E: customer-service@power-sonic.com

3 Buckingham Square, Hurricane Way, Wickford, Essex SS11 8YQ T: +44 (0)1268 560686

F: +44 (0)1268 560902

E: salesEMEA@power-sonic.com

GENERAL RELATION OF CAPACITY VS. STORAGE TIME



CHARGERS

Power Sonic offers a wide range of chargers suitable for batteries with a variety of capacities.

Please refer to our website for more information on our switch mode and transformer type chargers.

Please contact our technical department for advice if you have difficulty in locating a suitable charger.

FURTHER INFORMATION

Please refer to our website www.power-sonic.com for a complete range of useful downloads, such as product catalogs, material safety data sheets (MSDS), ISO certification, etc.

